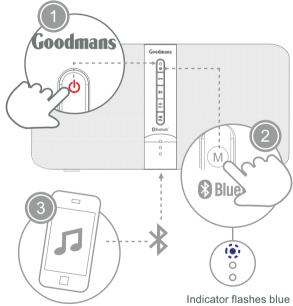
WANT TO KNOW MORE?

Go online for further support services:



STEREO BLUETOOTH SPEAKER

GETTING STARTED IS AS EASY AS:



Indicator flashes blue for Bluetooth mode.

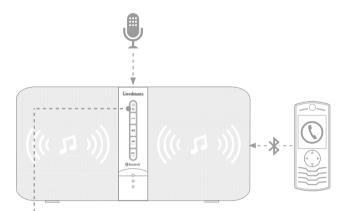


Stereo Bluetooth Speaker Model: GDSPKBT10R GDSPKBT10W



DID YOU KNOW?

By connecting your Bluetooth enabled phone to the speaker, you can now take phone calls hands-free.

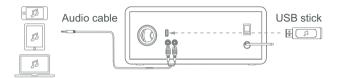


Press 'M' button until the indicator flashes blue quickly. Use your mobile phone to pair the Speaker.

Press ' **m** ' button to pick up or hang up the call. The call is automatically transferred to the Speaker.

Long press '[) i button to disconnect the Bluetooth with the phone.

PLAY MUSIC VIA AUDIO CABLE OR USB STICK



AUDIO CABLE



Press 'M' button until the indicator light is solid yellow.



Connect the RCA in/RCA out cable ends to the back of speaker. Now connect the 3.5mm-Jack to your device.



Control the playback via your connected audio device rather than the Stereo Bluetooth Speaker.

USB STICK



Press 'M' button until the indicator flashes yellow slowly.



Insert the USB stick into the rear USB port. The speaker will automatically read the USB stick.



Use the speaker controls 'I</ >> 'to skip or move to the previous/next song. Press '>| ' to pause or play a song.